LL-803BC2C-002

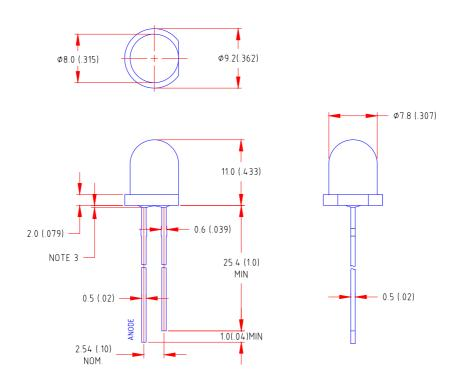
DATA SHEET

QC: ENG: Prepared By:

Features

- ♦ High intensity
- ♦ 8mm diameter package
- ♦ Wide viewing angle
- ♦ General purpose leads
- ♦ Reliable and rugged

Package Dimension:



Part NO.	Chip Material	Lens Color	Source Color
LL-803BC2C-002	GaInN	Water Clear	Super Bright Blue

Notes:

- 1. All dimensions are in millimeters (inches).
- 2. Tolerance is $\pm 0.25(.010)$ mm unless otherwise noted.
- 3. Protruded resin under flange is 1.0mm(.04") max.
- 4. Lead spacing is measured where the leads emerge from the package.
- 5. Specifications are subject to change without notice.
- 6. Caution in ESD:

Siatic Electricity and surge damages the LED. It is recommend to use a wrist band or anti-electrostatic glove when handling the LED. All devices, equipment and machinery must be properly grounded.

Absolute Maximum Ratings at Ta=25

Parameter	MAX.	Unit	
Power Dissipation	100	mW	
Peak Forward Current (1/10 Duty Cycle, 0.1ms Pulse Width)	100	mA	
Continuous Forward Current	35	mA	
Derating Linear From 50	0.4	mA/	
Reverse Voltage	5	V	
Operating Temperature Range	-40 to +80		
Storage Temperature Range	-40 to +80		
Lead Soldering Temperature [4mm(.157") From Body]	260 for 5 Seconds		

Electrical Optical Characteristics at Ta=25

Parameter	Symbol	Min.	Тур.	Max.	Unit	Test Condition	
Luminous Intensity	Iv	1100	2400	4800	mcd	I=20mA (Note 1)	
Viewing Angle	2 1/2	19	24	29	Deg	(Note 2)	
Peak Emission Wavelength	р	463	468	473	Nm	I=20mA	
Dominant Wavelength	d	460	470	480	Nm	I=20mA (Note 3)	
Spectral Line Half-Width		35	40	45	Nm	I==20mA	
Forward Voltage	V _F	2.8	3.6	4.0	V	I==20mA	
Reverse Current	I R			100	μΑ	V _R =5V	

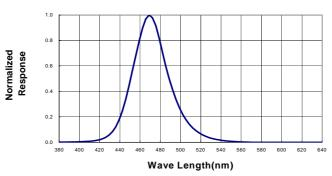
Note:

- 1. Luminous intensity is measured with a light sensor and filter combination that approximates the CIE eye-response curve.
- 2. $_{1/2}$ is the off-axis angle at which the luminous intensity is half the axial luminous intensity.
- 3. The dominant wavelength (d) is derived from the CIE chromaticity diagram and represents the single wavelength which defines the color of the device.

Part No.	LL-803BC2C-002	Spec No.	S/N-01070934D	Page	3 of 4
----------	----------------	----------	---------------	------	---------------

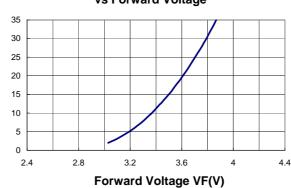
Typical Electrical / Optical Characteristics Curves (25 Ambient Temperature Unless Otherwise Noted)





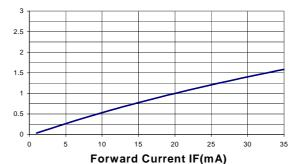
Forward Current vs Forward Voltage



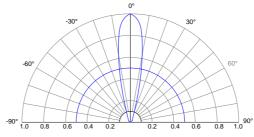


Relative Luminous Intensity vs Forward Current









Relative Intensity (LOP@MAX=1)